## Kansas EMS -A Look into Intubation and **Other Advanced Airway Devices**

FEBRUARY 6, 2020 – KBEMS PLANNING AND OPERATIONS COMMITTEE



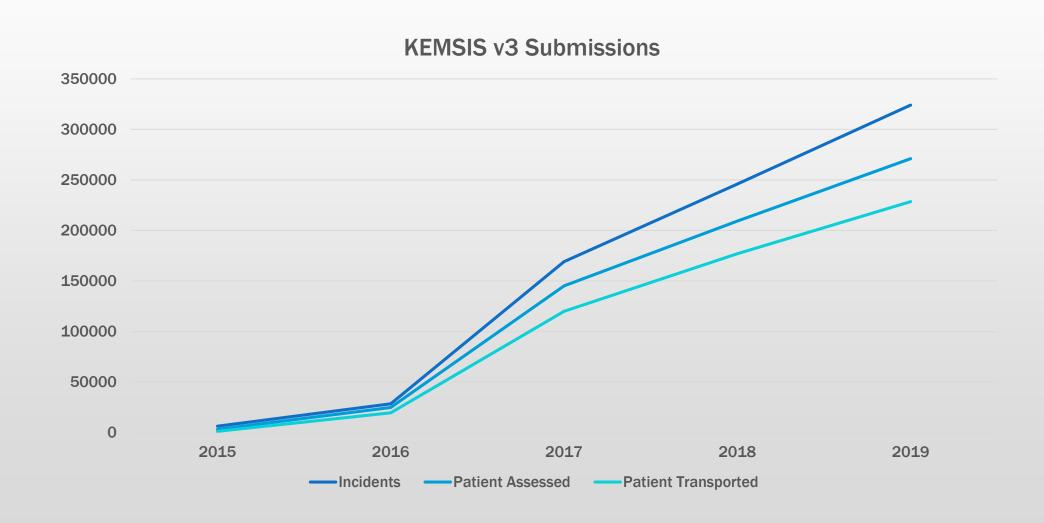
## Disclaimer(s)

- Data shown is as reported into the v3 Kansas EMS Information System (KEMSIS) as of January 30, 2020 at 1430 CST.
- No ambulance service, EMS provider, or patient can be identified from the information being provided.
- Information shown represents data from all 105 counties in Kansas and only represents calls that originate or terminate within the state of Kansas, but is not representative of 100% of the call volume within the state.

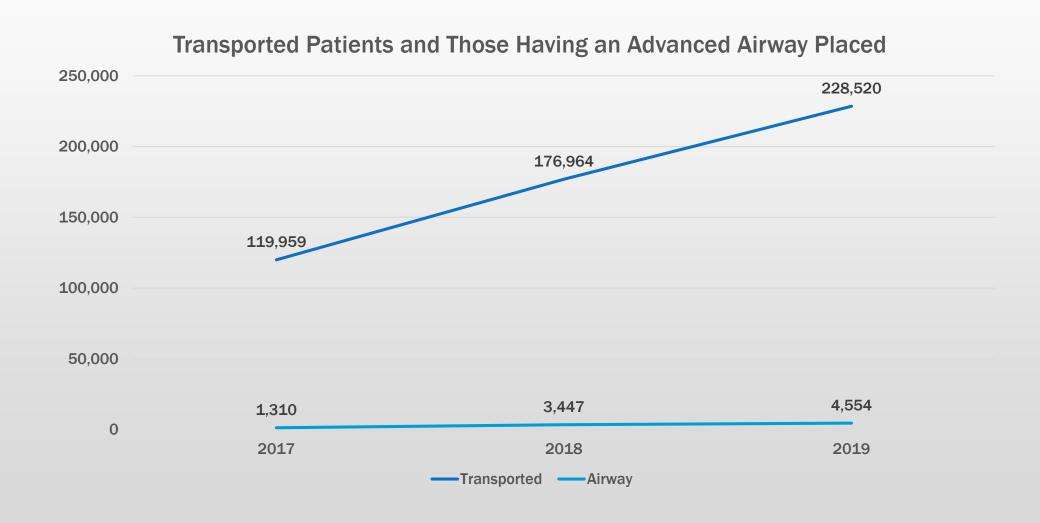
### **Policy Group Questions**

- What are the circumstances when a patient is intubated or advanced airway placement?
- Rapid Sequence Intubation how often is it being done, rate of success, and common medications given?
- Are there differences between intubations performed by air ambulance services and ground ambulance services?
- Are there protocol changes that effect the circumstances involved when a patient is intubated or an advanced airway is placed?
- Are there protocol changes that effect the rate/reason for RSI / MAI?
- What obstacles exist with advanced airway placement?
- Does EMS data reflect differences with basic airway device placement?

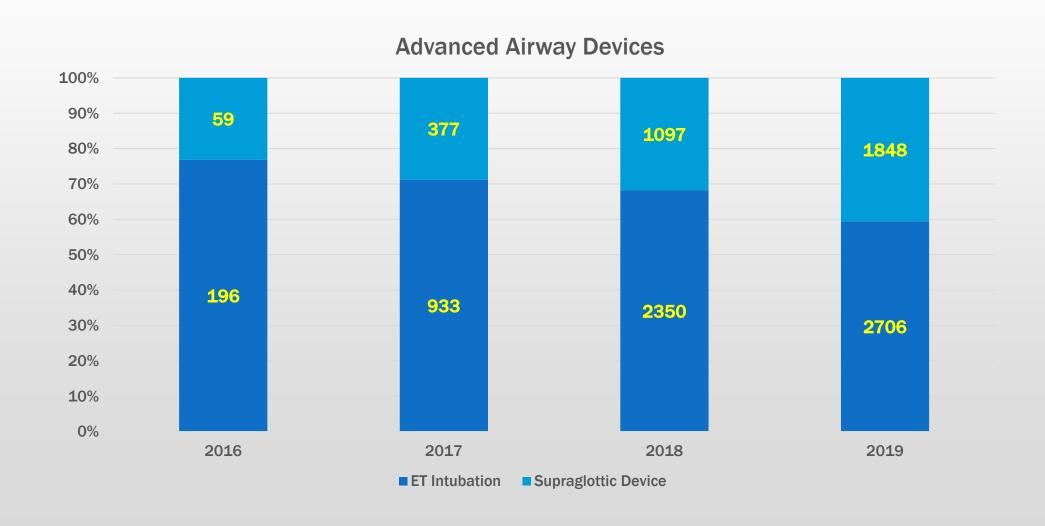
### **Baseline Data Submission**



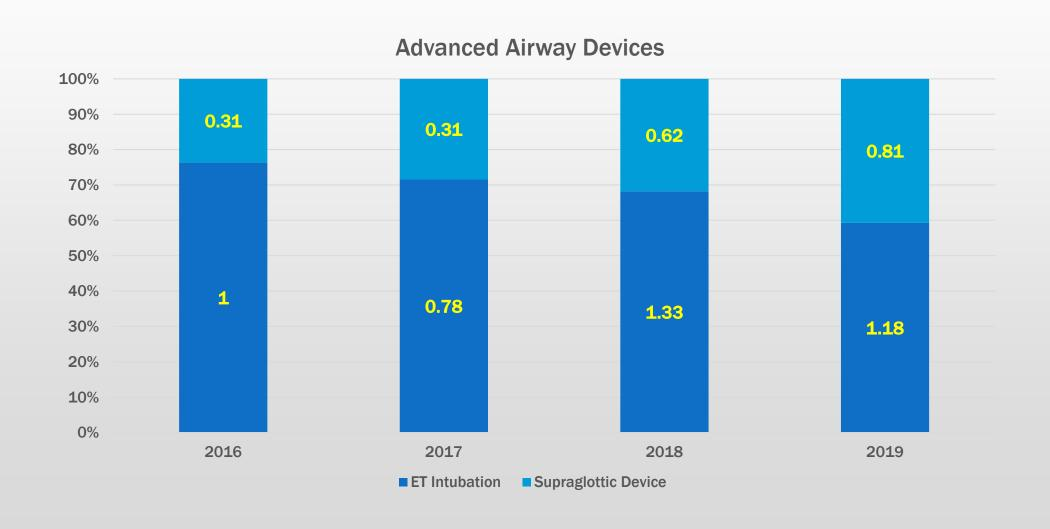
## How often is an advanced airway procedure performed?



## Frequency - How Many?



## Frequency – How Often?



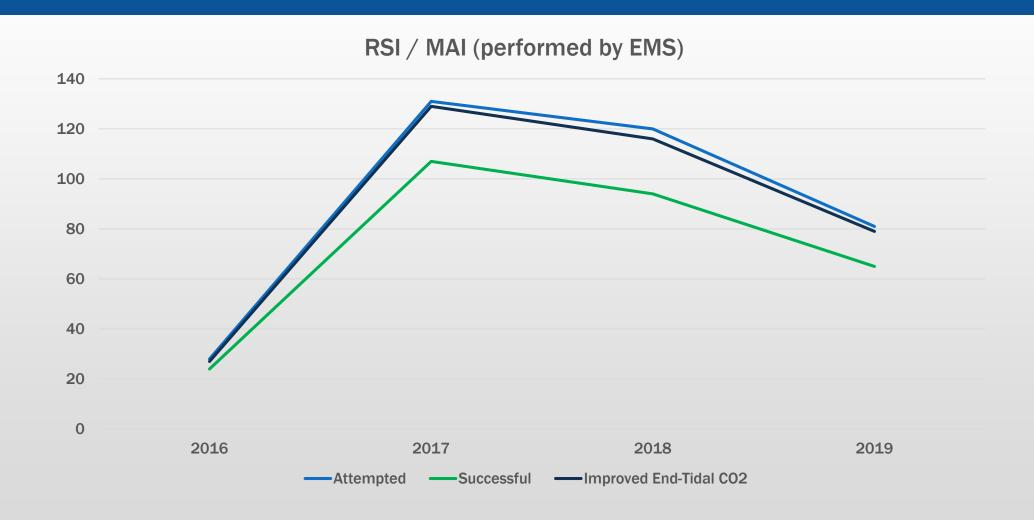
## **Endotracheal Intubations**

### **Endotracheal Intubations**

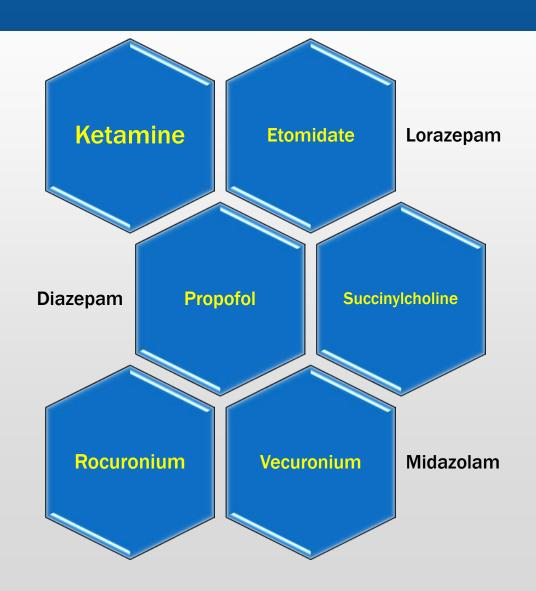
- Standard Laryngoscopy
- Video Laryngoscopy
- Rapid Sequence Induction / Medication Assisted Intubation
  - Better known as RSI or MAI

Туре	2019
Standard	86.1%
Video	13.9%
RSI / MAI	5.0%

## RSI / MAI



## Medications Used for RSI / MAI (2016-2019)



## **Supraglottic Devices**

## **Supraglottic Devices**

#### Double Lumen

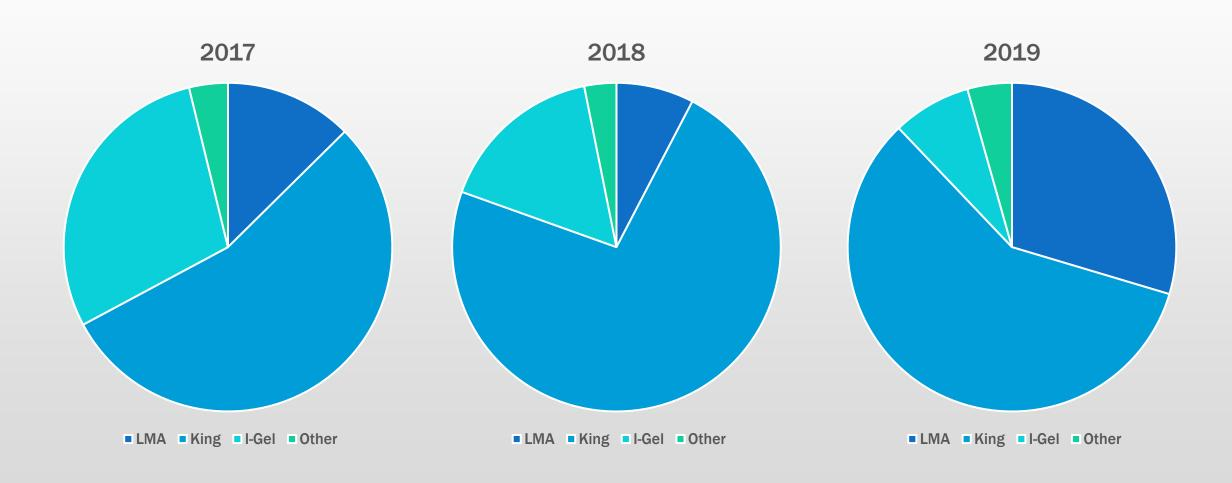
- Endotracheal Combitube (ETC)
- Esophageal Obturator Airway (EOA)
- Pharyngotracheal Lumen Airway (PtL)

#### Single Lumen

- Laryngeal Mask Airway (LMA)
- King LT Airway
- I-Gel

	Double Lumen	Single Lumen
2017	30.5%	69.5%
2018	24.9%	75.1%
2019	20.9%	79.1%

## Single Lumen Devices (2017-2019)



# When are we using?

#### **Endotracheal Intubation**

- Cardiac Arrest (124) 63.3%
- Altered Mental Status (14)
- Injury of Head (8)
- Respiratory Failure (6)
- Respiratory Distress (5)

#### RSI / MAI

Altered Mental Status (7) – 25.0%

#### **Double Lumen Airway**

Cardiac Arrest (47) – 83.9%

#### **Endotracheal Intubation**

- Cardiac Arrest (459) 49.2%
- Altered Mental Status (46)
- Injury of Head (33)
- Respiratory Failure (30)
- Injury, unspecified (26)

#### RSI / MAI

- Altered Mental Status (19)- 14.5%
- Injury, unspecified (15)
- Respiratory Distress (14)
- Injury of Head (6)
- Stroke (6)

#### **Double Lumen Airway**

Cardiac Arrest (93) – 80.9%

#### Single Lumen Airway

- Cardiac Arrest (176) –67.2%
- Respiratory Distress (8)
- Injury of Head (8)
- Syncope (6)

#### **Endotracheal Intubation**

- Cardiac Arrest (634) 27.0%
- Altered Mental Status (124)
- Not Applicable (79)
- Angina (77)
- Injury of Head (70)

#### RSI / MAI

- Altered Mental Status (20)16.7%
- Respiratory Failure (11)
- Injury of Head (10)
- Injury, unspecified (8)
- Stroke (7)

#### **Double Lumen Airway**

- Cardiac Arrest (225) 82.4%
- Respiratory Failure (8)
- Injury, unspecified (6)

#### Single Lumen Airway

- Cardiac Arrest (255) 30.9%
- Weakness (35)
- Altered Mental Status (33)
- Chest pain, noncardiac (26)
- Respiratory Distress(22)

#### **Endotracheal Intubation**

- Cardiac Arrest (777) –28.7%
- Altered Mental Status (157)
- Respiratory Failure (95)
- Injury, unspecified (95)
- Stroke (89)

#### RSI / MAI

- Cardiac Arrest (10) –12.3%
- Respiratory Distress (8)
- Altered Mental Status (7)
- Stroke (6)
- Intracranial injury (6)

#### **Double Lumen Airway**

- Cardiac Arrest (312) 80.8%
- Injury, unspecified (8)
- Respiratory Failure (7)
- Syncope (7)
- Injury of Head (7)

#### Single Lumen Airway

- Cardiac Arrest (612) –41.9%
- Altered Mental Status (70)
- Weakness (56)
- Respiratory Distress (41)
- Acute Pain (37)